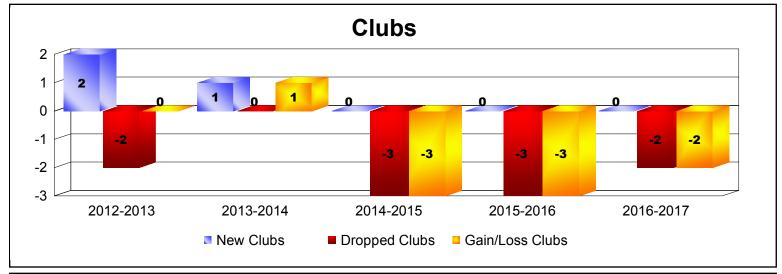
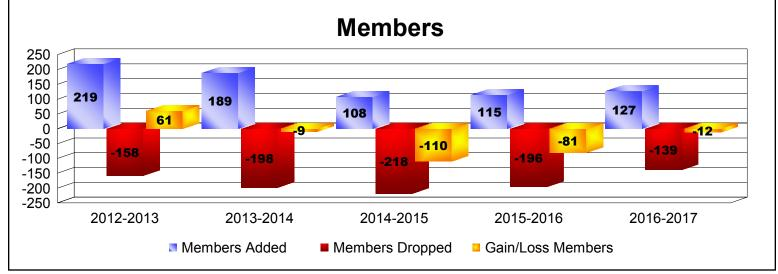
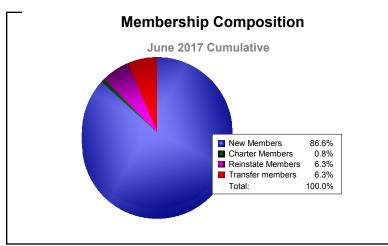
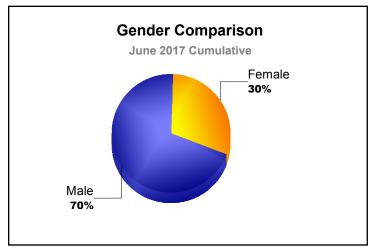
District 12 I As of June 2017 Cumulative

Year	New Clubs	Dropped Clubs	Gain/ Loss Clubs	New Members	Charter Members	Reinstate Members	Transfer Members	Total Member Added	Total Members Dropped	Gain/ Loss Members
2012-2013	2	-2	0	97	110	6	6	219	-158	61
2013-2014	1	0	1	135	42	6	6	189	-198	-9
2014-2015	0	-3	-3	93	3	3	9	108	-218	-110
2015-2016	0	-3	-3	103	0	4	8	115	-196	-81
2016-2017	0	-2	-2	110	1	8	8	127	-139	-12
Average	1	-2	-1	108	31	5	7	152	-182	-30









MBR0065 Page 1 of 1 7/21/2017 12:52:34PM